Islington

Waste and Recycling Fact Sheet

RESOURCE LONDON

DRY RECYCLING

Paper and Card · Plastics · Metals · Glass · Wood · Other Target · Co-mingled Materials

Household

Total Recycling Collected (tonnes)

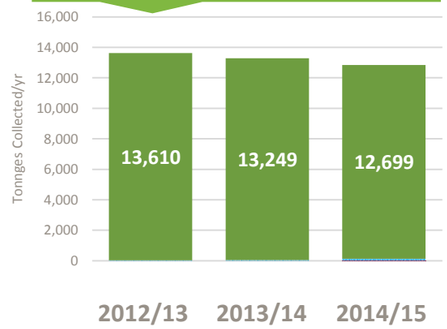

HWRC

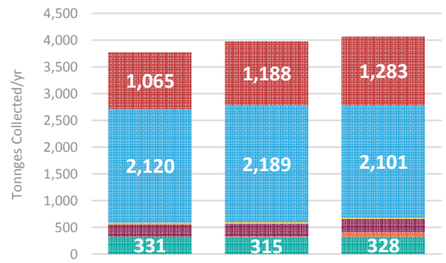

Kerbside

Residual	Dry Recycling	Organics	
	Fully co-mingled		Free
Weekly	Weekly	Weekly	Weekly
46,000 Households	46,000 Households	46,000 Households	46,000 Households

Flats Service

>Weekly	>Weekly	Weekly
49,500 Households	39,000 Households	25,000 Households

Bulky

Minimum charge £30 up to 3 items, £50 for 5 items and £100 for 10 items.

ORGANICS

Garden · Combined Food and Garden

Household

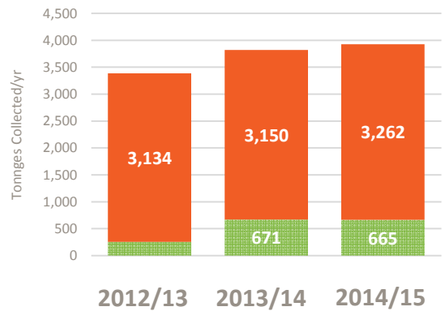

HWRC

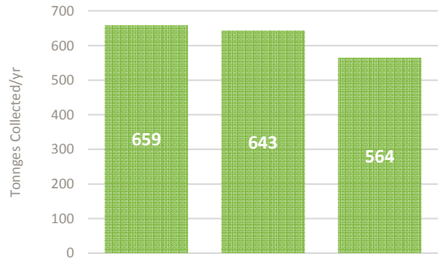

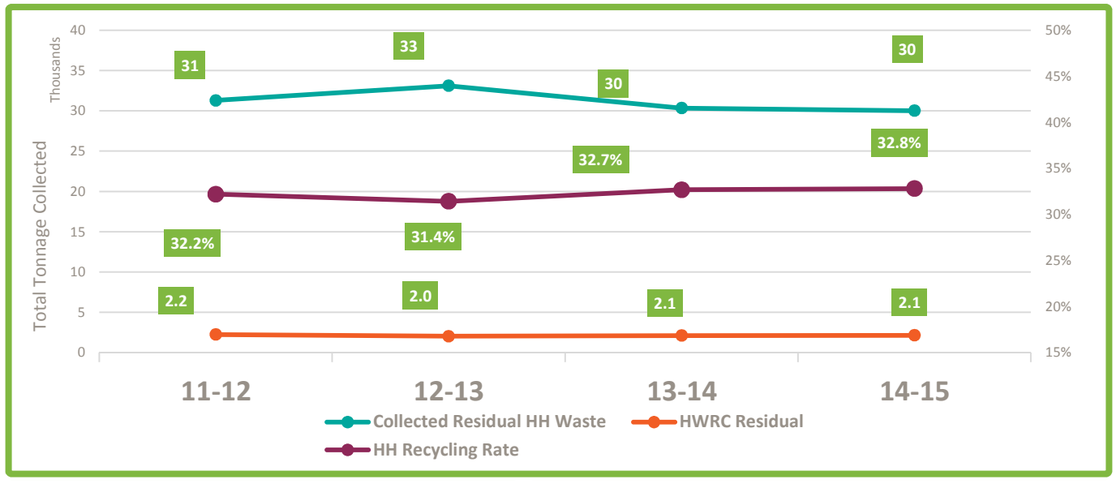

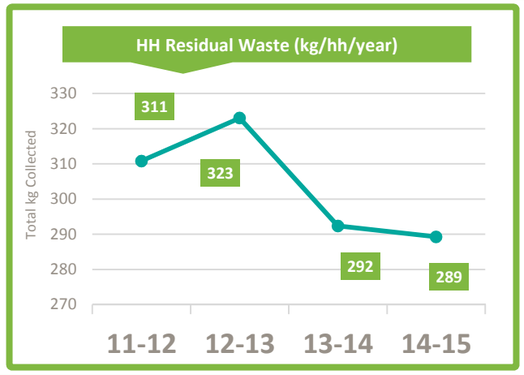

CONTRACTS

Collection

Service	In-house
Start	N/A
End	N/A
Extension	N/A
Contractor	N/A

Disposal

Contract	Outsourced
Contract Start Data	Dec 2014
Contract End Data	Dec 2025
Option to Extend	none
Appointed Contractor	London Waste Ltd

Total Households	96,872
Total Population	206,125
IMD Score	36
% B.A.M.E Population	31.9%
Rural Including Hub Town (%)	0.0%
Rural-Urban Classification	6

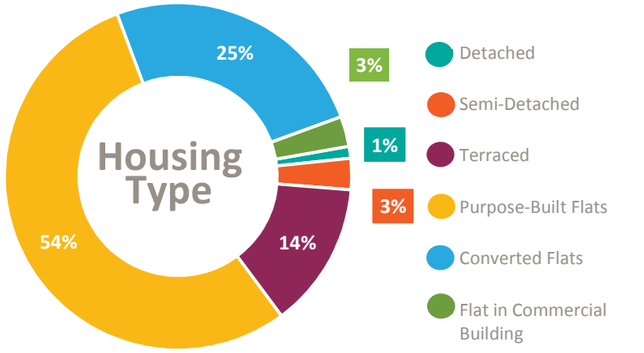

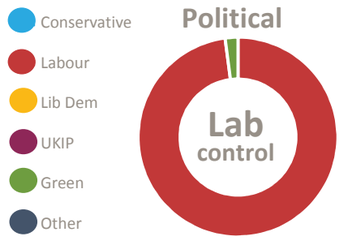

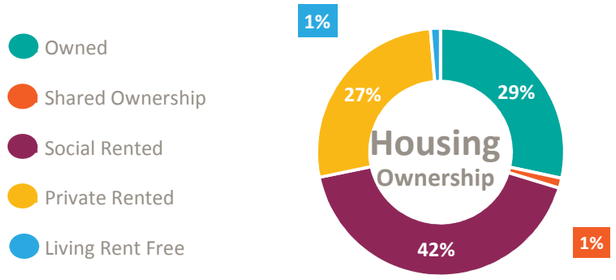

Nearest Neighbour

		Recyc Rate
1	Hammersmith and Fulham LB	20.7%
2	Camden LB	26.3%
3	Wandsworth LB	20.7%
4	Westminster City Council	19.1%

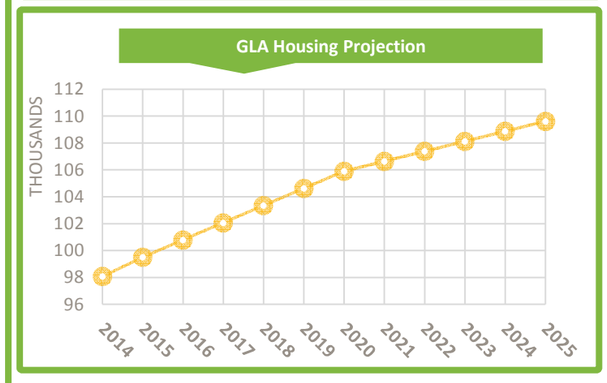

Produced by eunomia